

Daily Stock Report

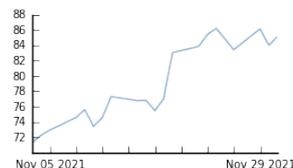
Micron Technology, Inc.

Daily report for close: Wednesday 01 Dec 2021

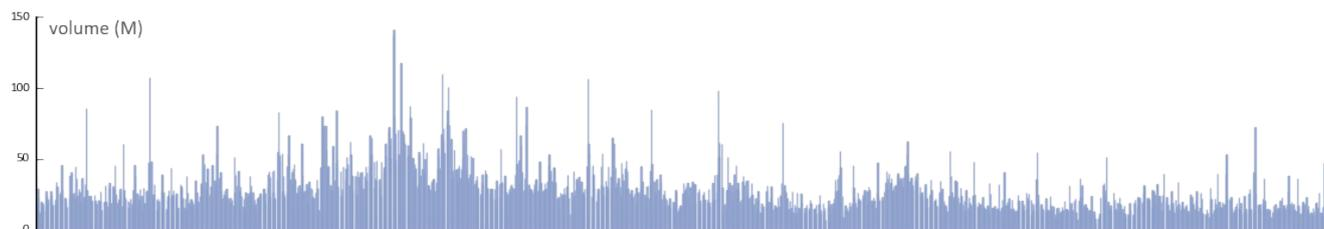
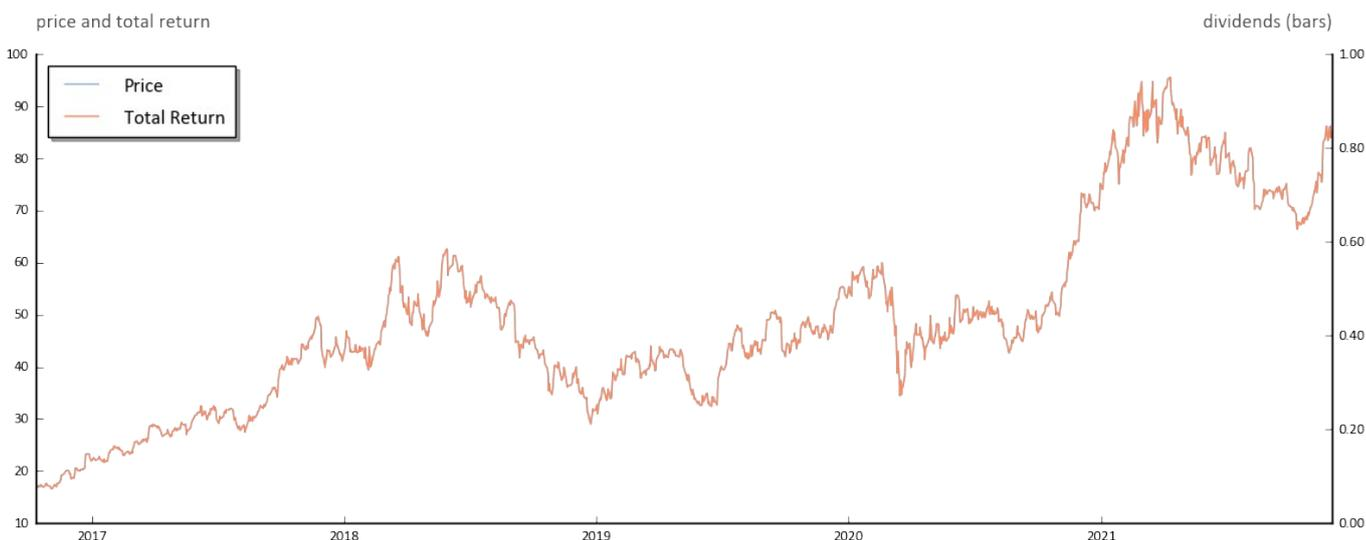
Summary

Country	US	Exchange	NASDAQ
Ticker	MU	Sector	Technology - Semiconductors
Close	85.15 (+1.15)	52 Wk High/Low	95.59 / 66.38
Mkt Cap	\$49.9B	Last Dividend	0

20 Day Chart



Performance



Monthly Performance Heatmap



Statistics

Ticker	Price Data							Total Return			Div Yield
	1d	1m	3m	12m	MTD	QTD	YTD	3Y	5Y	10Y	
MU	1.4%	20.4%	15.5%	26.9%	1.4%	20.0%	13.3%	120.8%	360.8%		0.0%
SPY	-1.1%	-2.1%	-0.3%	23.1%	-1.1%	5.0%	20.5%	64.4%	111.5%	312.1%	0.0%
QQQ	2.1%	14.2%	27.5%	58.0%	9.8%	17.9%	37.3%	107.8%	190.0%	608.3%	0.0%
IWM	-0.6%	6.4%	12.0%	5.7%	5.5%	8.5%	-6.2%	13.5%	42.4%	187.3%	0.0%
TSM	-2.8%	14.9%	33.4%	99.1%	9.6%	9.6%	9.6%	232.3%	615.5%	1184.3%	0.7%
NVDA	-0.1%	23.1%	55.4%	110.6%	0.0%	0.0%	53.2%	239.8%			0.0%
INTC	-1.2%	-1.9%	-9.4%	-1.9%	-1.2%	-8.8%	-2.4%	3.3%	58.1%	153.0%	0.0%